

# Cancer Coding Toolbox





#### Please note:

These tools are to be used as resources only.

These tools are not guarantees for payment.

These tools are not coding instructions.

Always follow CMS guidelines when coding.



# Current/In Remission/History of



#### Current

- The record clearly states active treatment is for the purpose of curing or palliating cancer
- States cancer is present but unresponsive to treatment
- The current treatment plan is observation or watchful waiting
- The patient refused treatment.
- The patient is on suppressive therapy (ex-Lupron or Tamoxifen)



#### In Remission

- Cancer is coded as current, if there is no contradictory informationelsewhere in the record.
- Applies to categories for leukemia, multiple myeloma and malignant plasma cell neoplasms




#### History of Cancer

- Record describes cancer as historical or
- · "history of"
- and/or the record states the current status of cancer is "cancer free," "no evidence of disease," "NED,"
- or any other language that indicates cancer is not current.
- No treatment in place because there is nothing to treat, it has been eradicated.



#### Current malignancy versus personal history of malignancy

- When a primary malignancy has been previously excised or eradicated from its site, there is no further treatment (of the malignancy) directed to that site, and there is no evidence of any existing primary malignancy at that site, a code from category Z85, Personal history of malignant neoplasm, should be used to indicate the former site of the malignancy.
- Codes from subcategories Z85.0 Z85.85 should only be assigned for the former site of a primary malignancy, not the site of a secondary malignancy.
- Code Z85.89 may be assigned for the former site(s) of either a primary or secondary malignancy.

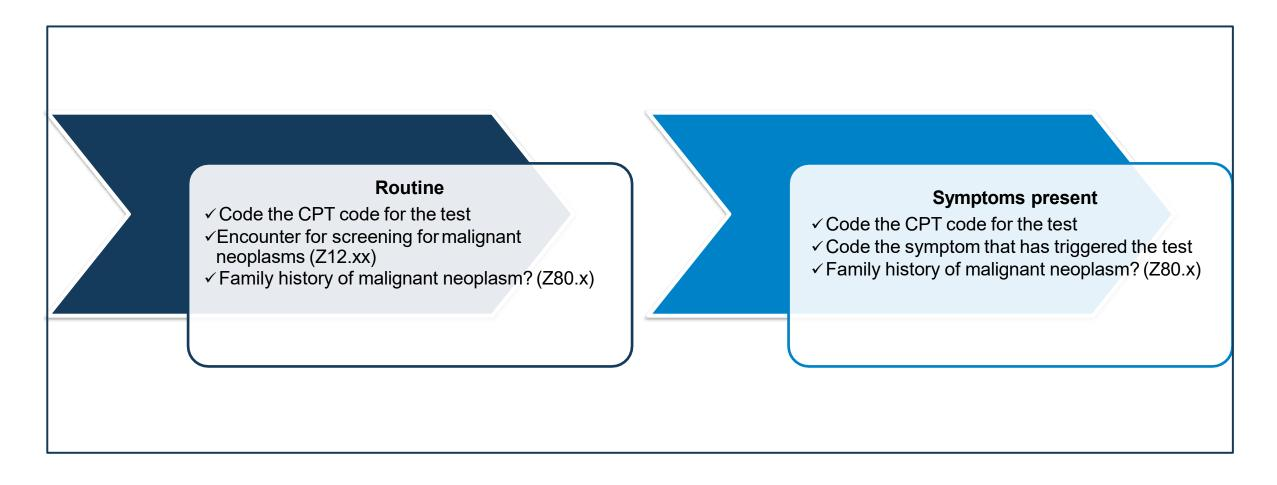




# **Coding Screening Tests**



#### Routine Screening Test vs. Symptoms Present Screening Test Coding





#### Chapter 21.5-Official Guidelines Related to Screening Tests:

- The Z code indicates that a screening exam is planned. A procedure code is required to confirm that the screening was performed.
- The testing of a person to rule out or confirm a suspected diagnosis because the patient has some sign or symptom is a diagnostic examination, not a screening. In these cases, the sign or symptom is used to explain the reason for the test

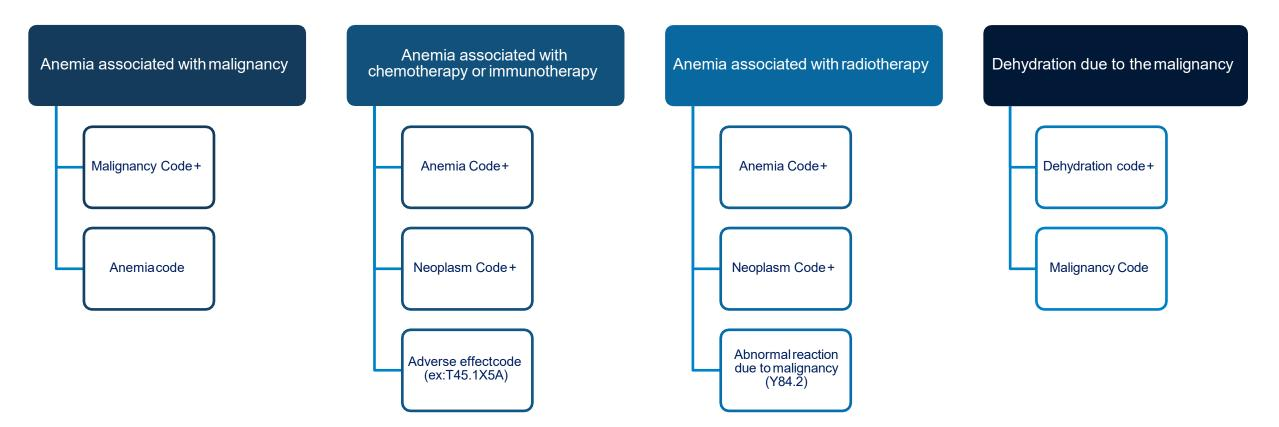
Type of Cancer	ICD-10 Code	Notes		
Breast	<b>Z12.3x</b> -Encounter for screening for malignant neoplasm of breast	Use additional code to identify any family history of malignant neoplasm (Z80)		
Cervical	<b>Z12.4</b> - Encounter for screening for malignant neoplasmof cervix	Excludes 1-when screening is part of general gynecological examination ( <b>Z01.4-</b> )  Excludes 2-encounter for screening for human papillomavirus ( <b>Z11.51</b> )		
Prostate	<b>Z12.5</b> - Encounter for screening for malignant neoplasmof prostate	Use additional code to identify any family history of malignant neoplasm (Z80)		
Colorectal	<b>Z12.11</b> -Encounter for screening for malignant neoplasmof colon	Use additional code to identify any family history of malignant neoplasm (Z80)		
Lung Cancer	<b>Z12.2-</b> Encounter for screening for malignant neoplasmof respiratory organs	Use additional code to identify any family history of malignant neoplasm (Z80)		

https://www.bluecrossnc.com/members/health-and-wellness/preventive-care



Treatment Side Effects and Code Sequencing for:

Admission or Encounter for Management of an Anemia or Dehydration Associated with Malignancy when the onlytreatment is for the anemia or the dehydration





#### Additional Cancer Diagnoses & Treatment Side Effects Coding

Malnutrition	E43-E46	
Depression	F32.xx-F33.xx	
Anxiety	F41.x	
Blood Clots	174.xx	
Pain	G89.3	
Refuses CAtreatment	Z53.x	

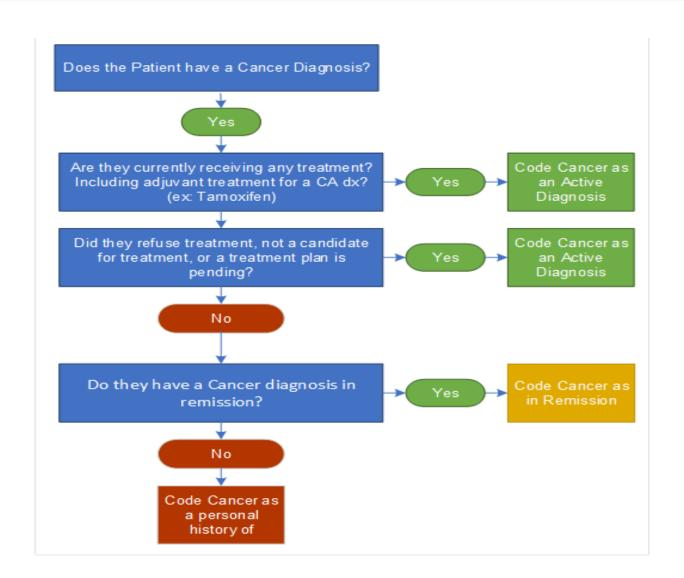


#### **Additional Resources**



## Cancer Coding Decision Tree





Date of Last Review\_032524

### Reference for frequently missed Cancer Codes



Site	Malignant Primary	Malignant Secondary	Ca in situ	Benign	Uncertain Behavior	Unspecified Behavior
<ul> <li>Specified site         where the Cancer         is found.</li> <li>Specific location         should be         documented and         coded (Ex-         upper/outer breast;         small/large         intestine)</li> </ul>	<ul> <li>This is theprimary site of theCancer.</li> <li>Providers should identify and document what site is primary in cases of metastasis.</li> <li>(Ex-Primary-Colon with Mets to lung-secondary &amp; bladder (secondary))</li> </ul>	<ul> <li>Sites of metastasis should be documented and identified.</li> <li>May have multiple sites of metastasis (Ex-Primary-Colon with Mets to lung-secondary &amp; bladder (secondary))</li> </ul>	<ul> <li>In situ-"original place"- a neoplasm that has not have cells found in neighboring tissue</li> <li>Once malignant cells are identified in adjacent tissues it is no longer in situ and malignant neoplasm codes should be used.</li> </ul>	Non-Cancerous tumors	Current neoplasm behavior is benign BUT it possesses characteristics giving it the potential to turn malignant	Used when the nature of the neoplasm is not specified (malignant, benign)
Prostate	C61	C79.82	D07.5	D29.1	D40.0	D49.59
Breast	C50.xx	C79.81	D05.xx	D24.xx	D48.6x	D49.3
Colon*	C26.0	C78.80	D01.40	D13.99	D37.8	D49.0
Lung	C34.xx	C78.0x	D02.2x	D14.3x	D38.1	D49.1

<sup>\*</sup>Intestinal-this can be broken down to small and large. Those are not included on this table.

### Cancer Coding Acronym





Location/Site/s (Primary and Secondary)



Areas Affected-Metastasis, Confined, Multiple locations?



Status-Malignant or Benign?



Engaged in any treatment currently? Has it completed?



Resolved or In Remission?

Date of Last Review\_032524

Encourage a "LASER" focus to your providers related to Cancer Coding.

This ensures that our Members Cancer Journey's are accurately reflected and reimbursed.



#### **Colonoscopy Screen turned Diagnostic Coding**

- 1) Choose the correct CPT® code which describes the procedure that was attempted.
- 2)Append the –PT modifier to the CPT® code. The –PT modifier indicates a screening colonoscopy has been converted to a diagnostic test or other procedure.
- 3)Use an appropriate ICD-10 diagnosis code to indicate the procedure was a screening procedure. (Z12.xx)